



- CEMBRE is Europe's leading manufacturer of electrical crimp type connectors and related installation tools.
- The Group has grown its revenues by a CAGR of 6.7% in the last 20 years (2004-2023), from 65.1 M€ in 2004 to 222.6 M€ in 2023. In the last 5 years the Group has grown by a CAGR of 11.1% (2019-2023).
- It is a dividend payer with a 20 years average dividend payout ratio of 50.2%, and an average dividend yield of 3.8% (2004-2023). The average dividend yield in the last 5 years has been of 4.3% (2019-2023).
- In 2023, the Group invested 14.6 M€; the total amount of investments made by the company in the last five years (2019-2023) is 55.5 M€; at December 31, 2022 investments amounted to 12.3 M€.
- The product mix (a total of around 18K end products sold during 2023) is offered to around 5K single clients around the world, with 10-biggest clients' purchases corresponding to c.22.3% of the consolidated turnover.



CEMBRE cooperates with the users of its products to search the best technical and economical solutions related to electrical connection applications

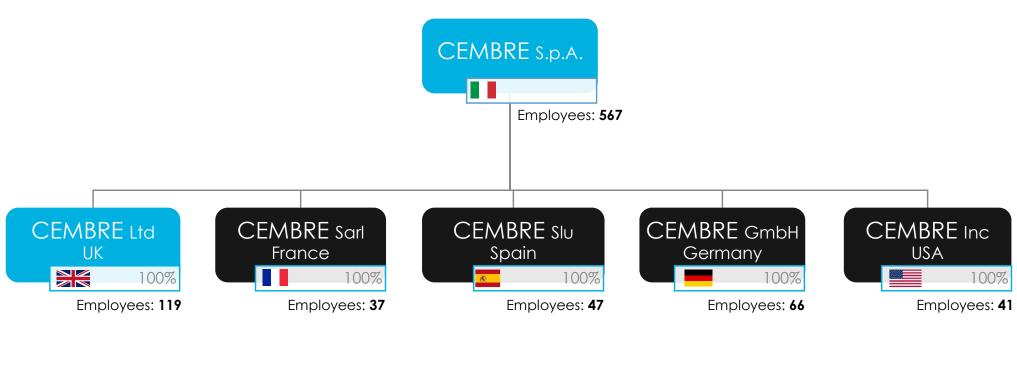


- Giovanni Rosani
 Chief Executive Officer (CEO)
- Aldo Bottini Bongrani
 Member of the board
 M&A and Special Projects
- Claudio Bornati
 Chief Financial Officer (CFO)
- Felice Albertazzi
 Member of the board
 Chief Sales & Marketing Officer (CSMO)
- Franco Celli
 Member of the board
 Chief Operating Officer (COO)









Manufacturing and trading unit

Trading unit

The Group employs

877 employees worldwide
(at December 31, 2023)



(Number of employees by segment, at December 31, 2023)



R&D

•25



Manufacturing

•503



Marketing, Sales & Distribution

• 245



Administration & services

• 104

CEMBRE has extensive know-how in its operating field and its strong R&D team allows it to respond quickly to market demands.

Sharp focus on customer needs and the efficient international sales network (139 salesmen) are significant competitive advantages for CEMBRE.



CEMBRE is **Europe's leading manufacturer** of electrical crimp type **connectors and related installation tools**





Connectors

Tools

Labelling



Cable glands

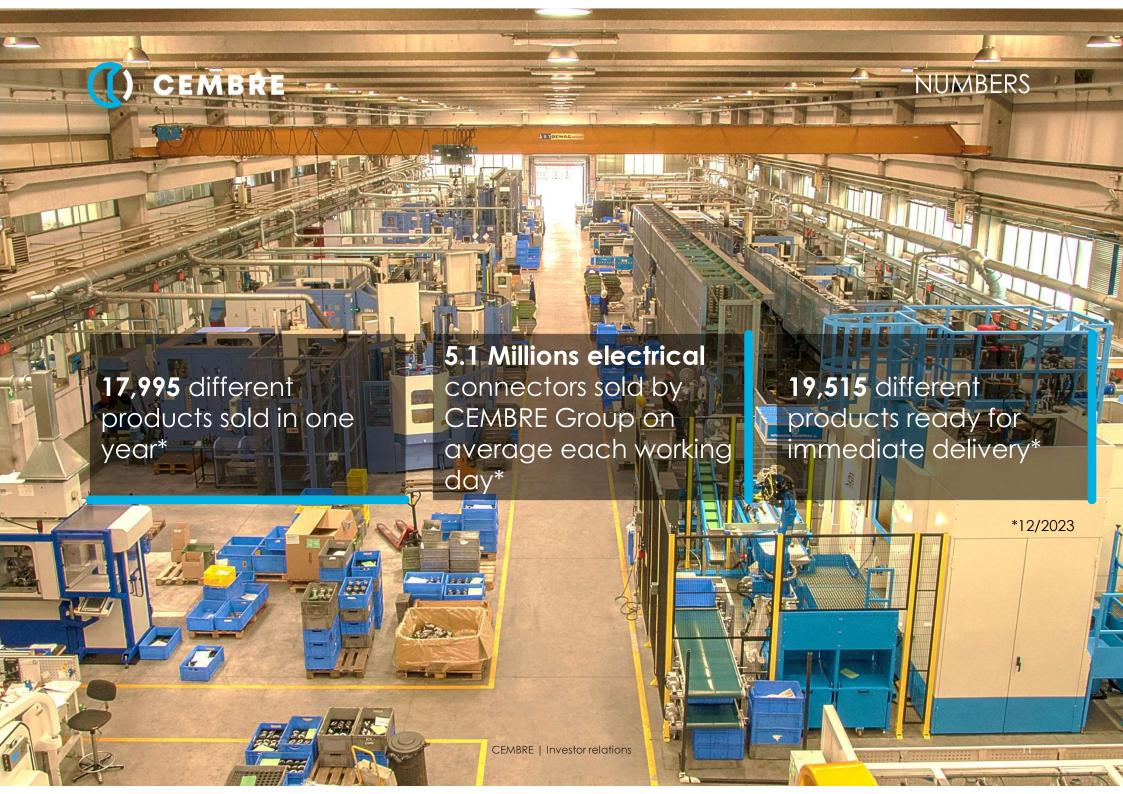


Rail drilling machine



Sleeper drilling machine







CEMBRE has been established in 1969 and manufactures its products in its state-of-art production facility located in Brescia.

The facility covers an **area of** 60,000 m² on a **total land** area of 121,000 m².



CEMBRE S.p.A. – Headqquarter in Brescia (Italy)





In addition, CEMBRE has a production facility in the UK which operates on a 10,400 m² land.

This plant in Birmingham manufactures mainly for the local market.

The sales generated in the UK are 12% of the consolidated turnover of the year 2023.



CEMBRE Ltd. – Factory in Curdworth Birmingham (UK)





CEMBRE is present all over the Italian territory through a **network of salesmen and representatives** who are able to offer fast and constant technical assistance.

Abroad, it operates through 4 subsidiaries in Europe (UK, France, Spain and Germany) and 1 in the USA.

- (1) Group companies
- Regional offices
- ★ Main importers





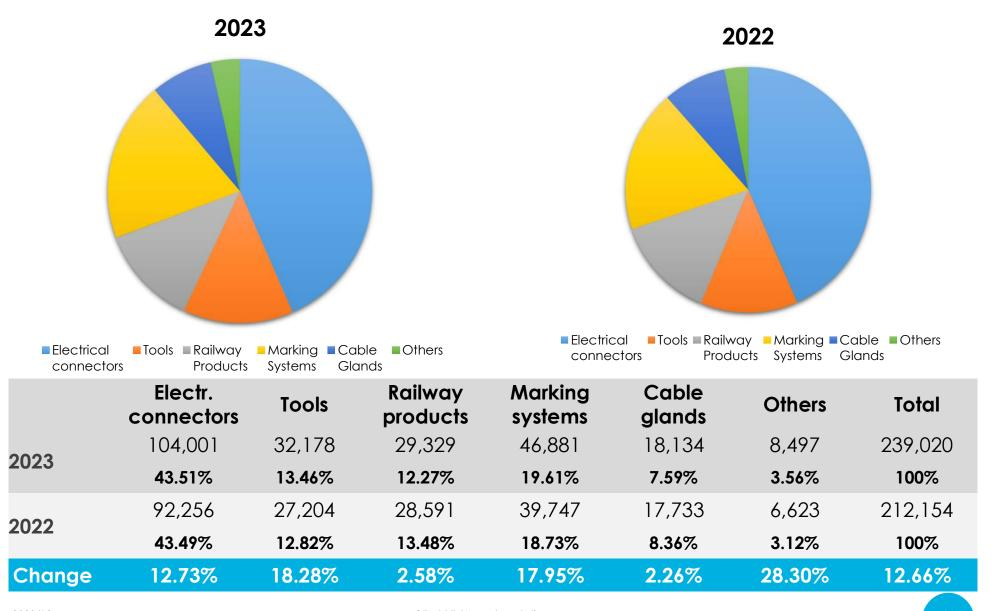
CEMBRE has a **network of importers and agents** who provide **technical and commercial assistance** and **rapid delivery worldwide**





REVENUES BREAKDOWN

before commercial rebates by product family (€'000)





GEOGRAPHICAL REVENUES BREAKDOWN



Italy	2023	2022	Δ
Sales	96.7 mln	84.4 mln	14.6%
% on total	43.4%	42.4%	

Europe (Italy excluded)	2023	2022	Δ
Sales	102.3 mln	93.2 mln	9.7%
% on total	46.0%	46.9%	

Rest of the World	2023	2022	Δ
Sales	23.6 mln	21.2 mln	11.2%
% on total	10.6%	10.7%	



CONSOLIDATED RESULTS OF THE YEAR 2023

€ Millions	2023	2022	Change %	2021
Sales	222.6	198.8	11.9%	166.8
EBITDA % of sales	66.6 29,9%	54.6 27.5%	21.9%	45.6 27.3%
EBIT % of sales	54.0 24,2%	42.6 21.4%	26.8%	34.2 20.5%
EBT % of sales	53.8 24.2%	42.6 21.4%	26.3%	34.3 20.6%
Net profit % of sales	40.8 18.3%	31.9 16.1%	27.9%	25.3 15.2%
Tax rate %	24.2% *	25.1%		26.2%

^(*) the normalized tax rate is equal to 26.2% (calculated without considering the extraordinary benefit of 1,103K€ related to Patent-Box accounted in 2023).



Company (Euro thousands)	2023	2022	Change %	2021
CEMBRE S.p.A. (Italy)	121,141	109,318	10.8%	91,708
CEMBRE Ltd, (UK)	27,247	25,293	7.7%	22,633
CEMBRE S.a.r.I. (France)	14,223	12,124	17.3%	11,258
CEMBRE España S.L.U. (Spain)	20,539	16,988	20.9%	12,471
CEMBRE GmbH (Germany)	24,437	21,935	11.4%	18,875
CEMBRE Inc. (USA)	14,964	13,138	13.9%	9,890
CEMBRE Group	222,551	198,796	11.9%	166,835

^{*} net of intragroup sales

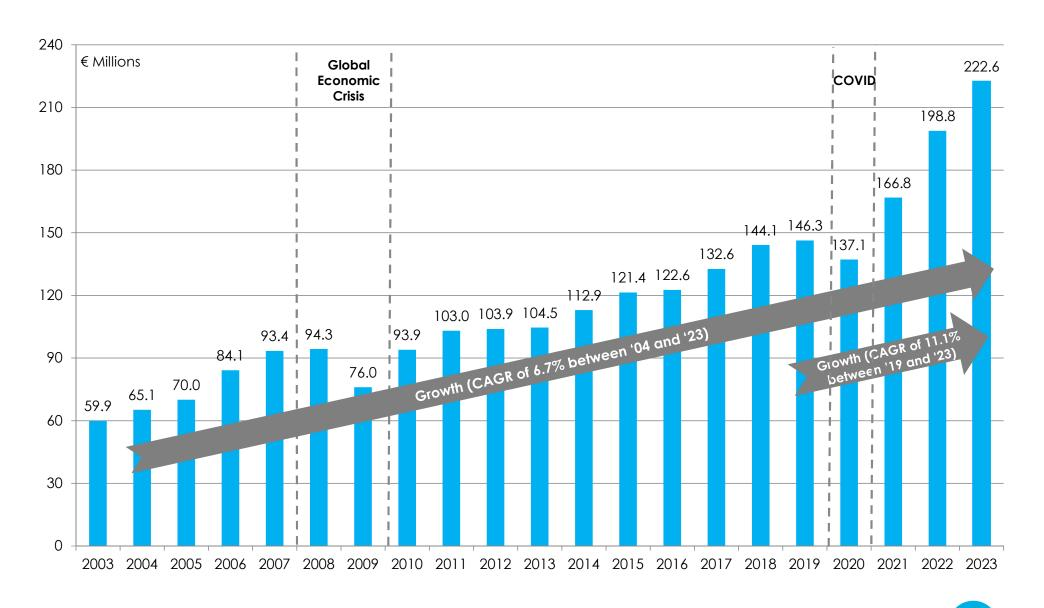


2023 CONSOLIDATED BALANCE SHEET

	€ Millions	Dec. 31, 2023	Dec. 31, 2022	Dec. 31, 2021
а	Net operating working capital	83.3	74.6	57.7
G	% of sales	37.4%	37.5%	34.6%
b	Net fixed assets	106.8	101.5	100.4
С	Assets available for sales	-	-	-
d	Employees' severance indemnities	1.8	1.7	2.0
е	Provisions for risks and charges	0.7	0.6	0.3
f	Deferred taxes	0.1	0.3	0.3
	Net invested capital (a+b+c-d-e-f)	187.5	173.5	155.5
g	Equity	205.7	188.1	176.1
h	Net financial position	(18.2)	(14.6)	(20.6)
	Total sources (g+h)	187.5	173.5	155.5



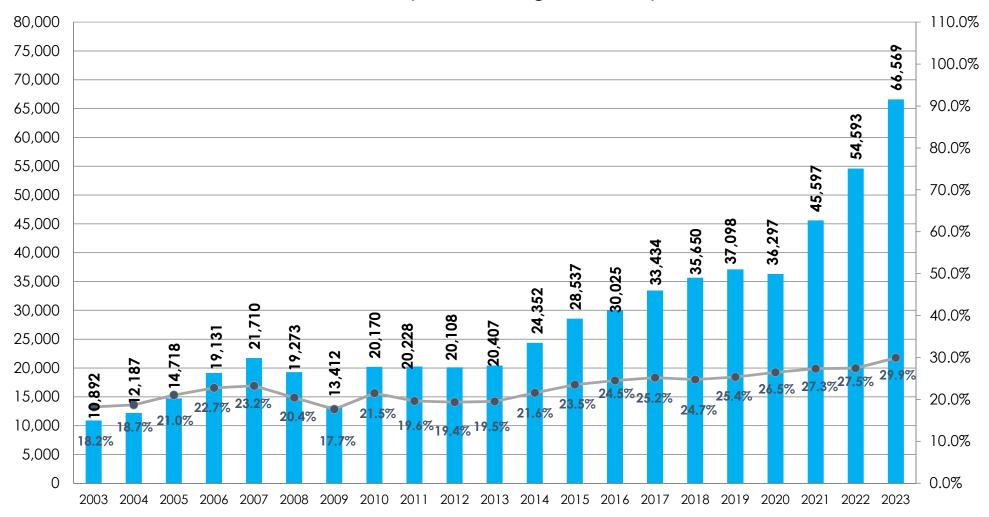






CEMBRE'S REVENUES AND PROFITABILITY TREND

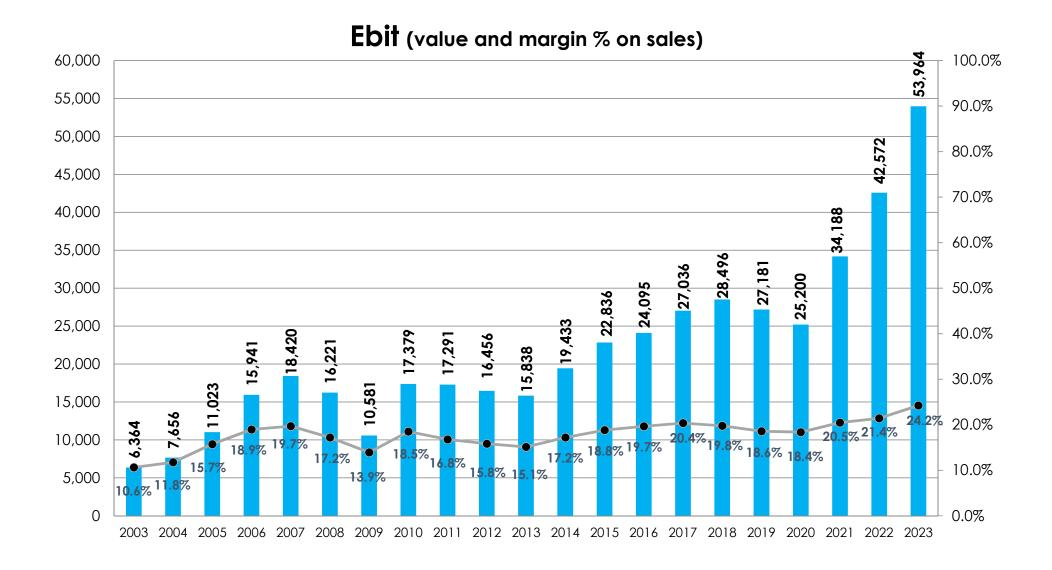
Ebitda (value and margin % on sales)





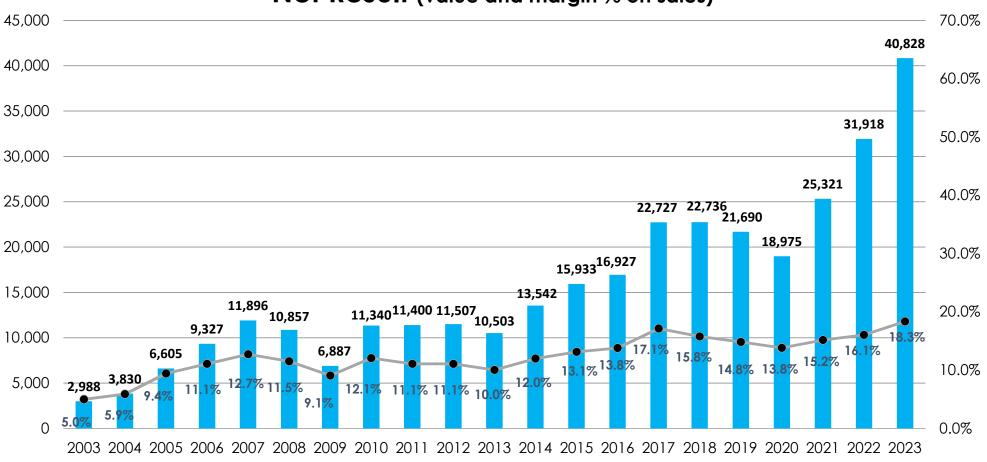
CEMBRE'S REVENUES AND PROFITABILITY TREND





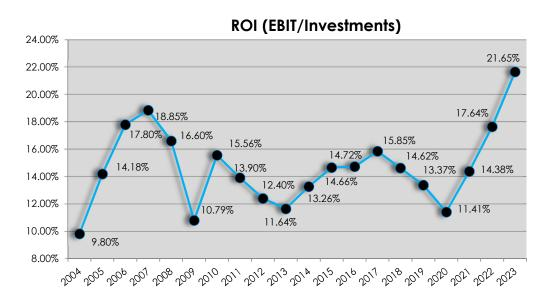
CEMBRE'S REVENUES AND PROFITABILITY TREND (€ '000)

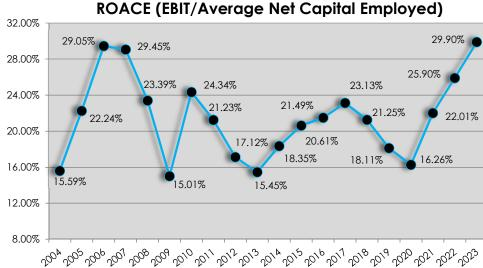
Net Result (value and margin % on sales)

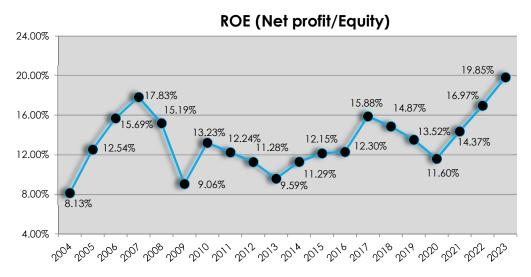


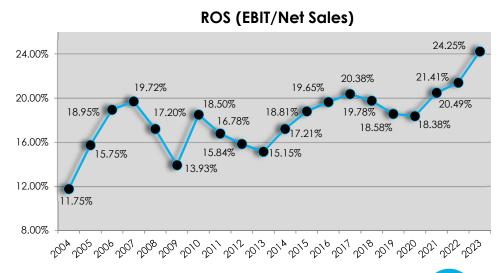




















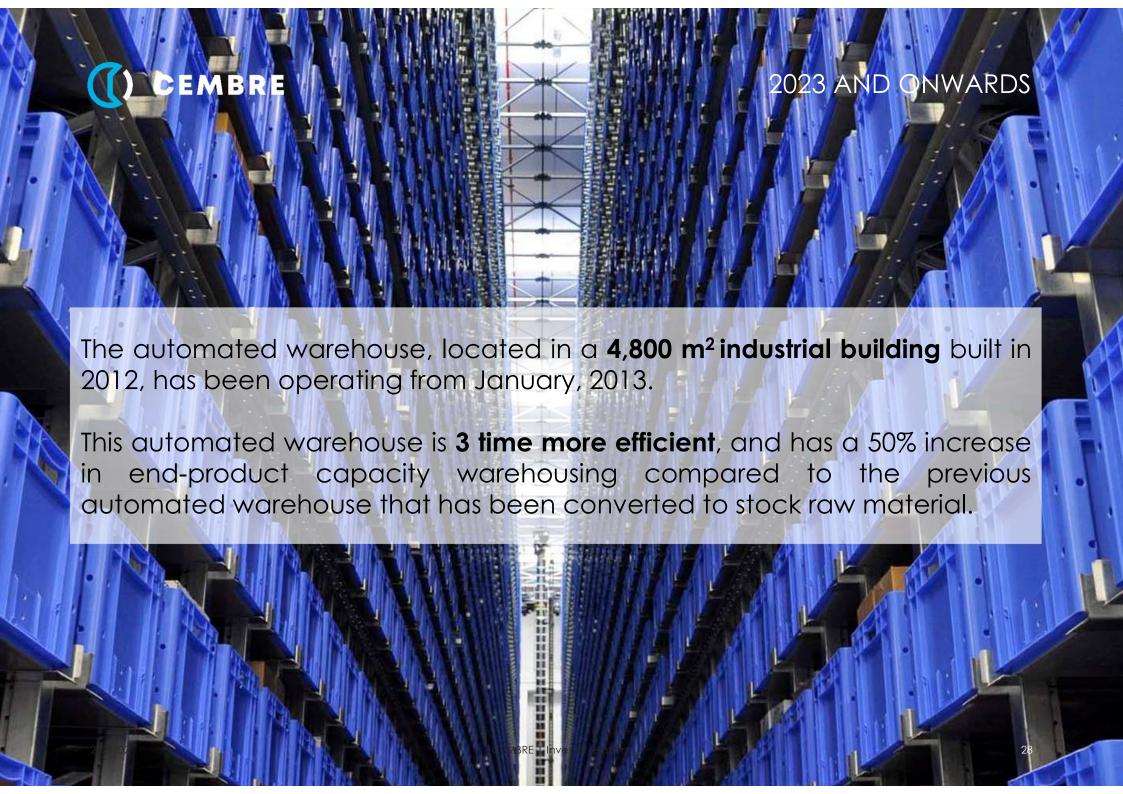
CEMBRE focused on these targets:

Business development thanks to:

- A strengthening of CEMBRE competitive advantage by developing new products and continuous product range renewing by an intense R&D activity
- Improvement of the distributor channel in foreign countries
- An higher penetration in the foreign markets, especially in the US and Germany
- A commercial commitment focus on high growing potential products

Cost management by a better operative efficiency obtained from economies of scale and process innovations;

Enforcing the manufacturing structure by investing in high-tech, highly-automated machinery.

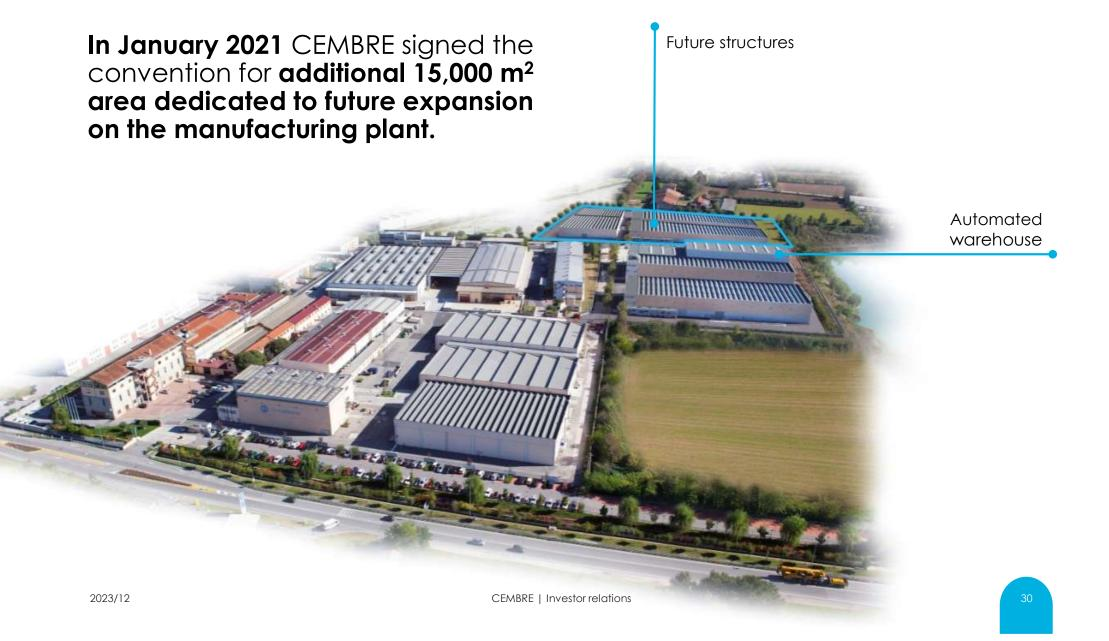




In 2018, a **new 9,600 m² industrial building** (two floors) started to be used, increasing the dimension of the production and parking area.



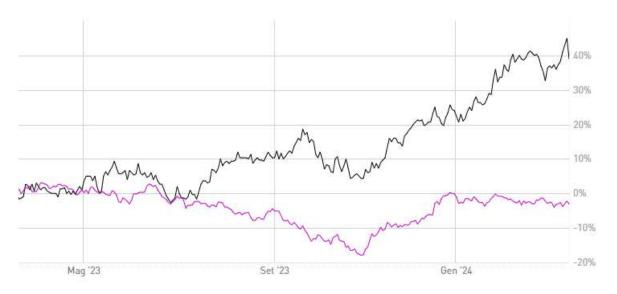






STOCK DATA & SHAREHOLDING STRUCTURE

Cembre FTSE Italia Star data updated at March 15, 2024



Cembre has been listed since December 1997, and is a part of the Star Index since September 2001.

Shareholders	Share
LYSNE Spa	51,57%
Sara Rosani	8.65%
Giovanni Rosani	8.53%
Anna Maria Onofri	0.70%
Others	30,55%

	2003	2004	2005	2006	2007	2008	2009	2010	2011	2012	2013	2014	2015	2016	2017	2018	2019	2020	2021	2022	2023
Dividend per share (€)	0.07	0.10	0.15	0.22	0.26	0.16	0.12	0.26	0.16	0.16	0.26	0,36	0.46	0.70	0.80	0.90	0.90	0.90	1.20	1.40	1.80³
Payout Ratio ¹	41%	41%	39%	40%	37%	25%	30%	39%	24%	24%	42%	45%	49%	70%	59%	66%	69%	79%	79%	74%	74%
Dividend Yield ²	2.9%	3.3%	3.2%	3.6%	4.2%	4.8%	2.6%	4.2%	2.9%	2.5%	2.9%	3.5%	3.3%	5.0%	3.7%	4.4%	4.8%3	4.8%	3.5%	4.5%	4.8%

¹ Using consolidated profit

² Using the year-end share price

³ Dividend proposed by BoD on March 14, 2024



SHARE PRICE EVOLUTION



Total return* 2003-2023 **+15.0%** CAGR

Performance** 2003-2023 **+14.1%** CAGR

- * Total Return is the average 'Share return' growth in the period
- ** Performance is the average 'Share price' growth in the period

	2003	2004	2005	2006	2007	2008	2009	2010	2011	2012	2013	2014	2015	2016	2017	2018	2019	2020	2021	2022	2023
A) Share price ¹	2,68	2,99	4,75	6,12	6,25	3,30	4,66	6,25	5,45	6,34	8,99	10,21	13,90	13,90	21,60	20,25	24,00	18.85	34.20	30.70	37.20
Change in share price	41.1%	11.6%	58.9%	28.8%	2.1%	-47.2%	41.2%	34.1%	-12.8%	16.3%	41.8%	13.6%	36.1%	0.0%	55.4%	-6.3%	18.5%	-21.5%	81.4%	-10.2%	21.2%
Received dividend	0,08	0,07	0,10	0,15	0,22	0,26	0,16	0,12	0,26	0,16	0,16	0,26	0,36	0,46	0,70	0,80	0,90	0.90	0.90	1.20	1.40
B) Accrued received dividends	0,18	0,25	0,35	0,50	0,72	0,98	1,14	1,26	1,52	1,68	1,84	2,10	2,46	2,92	3,62	4,42	5,32	6.22	7.12	8.32	9.72
Share return (A+B)	2,86	3,24	5,10	6,62	6,97	4,28	5,80	7,51	6,97	8,02	10,83	12,31	16,36	16,82	25,22	24,67	29,32	25.07	41.32	39.02	46.92
Price quota	93.7%	92.3%	93.1%	92.4%	89.7%	77.1%	80.3%	83.2%	78.2%	79.1%	83.0%	82.9%	85.0%	82.6%	85.6%	82.1%	81.9%	75.2%	82.8%	78.7%	79.3%
Dividend quota	6.3%	7.7%	6.9%	7.6%	10.3%	22.9%	19.7%	16.8%	21.8%	20.9%	17.0%	17.1%	15.0%	17.4%	14.4%	17.9%	18.1%	24.8%	17.2%	21.3%	20.8%

¹ at the end of the year



Thank you

Claudio Bornati

CFO & IR

Via Serenissima 9 • 25135 Brescia (BS) ITALY ph. +39 030 36921 claudio.bornati@cembre.com cembre.com

The manager responsible for preparing the Company's financial reports, Claudio Bornati, declares, pursuant to paragraph 2 of Article 154 bis of the Consolidated Law on Finance, that the accounting information contained in this presentation corresponds to the document results, books and accounting records.